# **CIRT MULTI ASSET FUND**



Information is correct at 30 September 2024

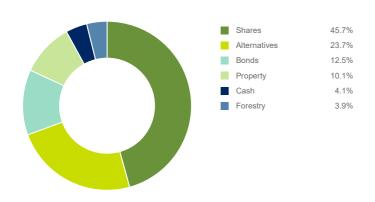
FUND FACTS							
OBJECTIVE	To deliver long term growth in excess of inflation						
INVESTMENT STYLE	Indexed &	Indexed & Active					
ASSET MIX	Equities, Bonds, Cash, Property, Alternatives and Forestry						
RISK LEVEL							
1 2	3 MEDIUM RI	4	5	6 HIGH RISK	7		

### **FUND DESCRIPTION**

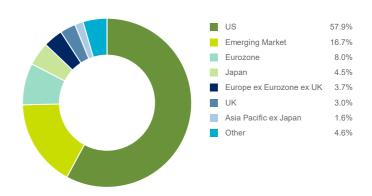
This is a diversified fund designed to deliver long term returns in excess of inflation whilst aiming to limit its exposure to the extreme downside which typically accompany bear markets. This is the default fund for anyone who does not make an investment choice. It invests in both indexed and active strategies through the investment strategies of the five available CIRT Funds - Bond Fund, Cash Fund, Equity Fund, Property Fund and Alternative Assets Fund. The asset mix is reviewed regularly and can be updated. This fund is suitable for investors who are seeking long term growth but appreciate the performance can experience material fluctuations as it is a medium to high risk fund.

Warning: If you invest in this product you may lose some or all of the money you invest.

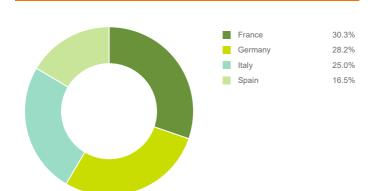
#### **ASSET ALLOCATION**



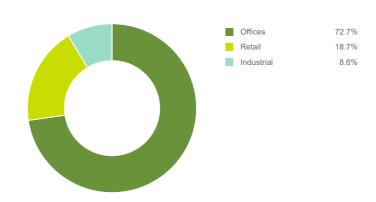
#### **SHARE REGIONAL DISTRIBUTION**



## **BOND COUNTRY DISTRIBUTION**



# PROPERTY SECTOR DISTRIBUTION



The assets in this fund may be used for the purposes of securities lending in order to earn an additional return for the fund. While securities lending increases the level of risk within the fund it also provides an opportunity to increase the investment return. External asset managers may change over time. Underlying funds or investments may be subject to incentive fees. Part of this fund may borrow to invest in property. Non euro currency exposures may be fully or partly hedged back to euro to reduce foreign currency risk. In certain circumstances we may need to delay switches, withdrawals or

This fund is provided by Irish Life Assurance plc and is managed by Irish Life Investment Managers Limited. It is developed together with CIRT to meet the needs of a specific client risk profile.



CALENDAR YEAR RETURN								
	2018	2019	2020	2021	2022	2023	YTD	
Fund	-4.14%	16.70%	4.65%	13.75%	-9.48%	8.37%	10.14%	
Benchmark	-4.00%	16.70%	4.95%	13.85%	-9.34%	8.43%	10.23%	

## PERFORMANCE AS AT 30/09/2024

	1 Month	3 Month	1 Year	3 Year p.a.	5 Year p.a.	Since Launch p.a.
Fund	1.48%	3.35%	15.75%	4.14%	5.91%	6.02%
Benchmark	1.48%	3.38%	15.80%	4.25%	6.07%	6.26%

### **CUMULATIVE PERFORMANCE**



Fund returns are quoted before taxes and after a standard annual management charge of 0.85%. The fund management charge will vary depending on the terms and conditions of your contract. There is no Bid/Offer spread.

Launch Date (for the series used in the above performance illustration) = 06 Oct 2015; YTD = year to date; p.a. = per annum Source: Irish Life Investment Managers

Benchmark: The standard against which the performance of the fund is measured. It typically includes market indices or weighted combinations of these as appropriate.

Warning: Past performance is not a reliable guide to future performance.

Warning: The value of your investment may go down as well as up.

To find out more about our fund range and to view the latest market and fund manager updates please visit: http://www.ilim.com

